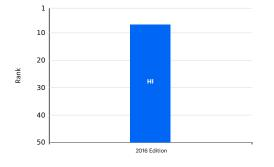


# Hawaii overall-hwc rank: 7

Hawaii



Rank Based On: Weighted sum of the number of standard deviations each measure is from the national average

## STRENGTHS

- Low percentage of uninsured women
- Low percentage of low-risk cesarean deliveries
- High prevalence of neighborhood amenities

## **CHALLENGES**

- High prevalence of unintended pregnancy
- Low percentage of home health visits
- Low percentage of fluoridated
  water

# HIGHLIGHTS

- There is little variation in women's (10th), infants' (9th), and children's (13th) health rankings.
- While Hawaii ranks 3rd in obesity prevalence among women, it ranks 22nd in physical inactivity and 20th in diabetes.
- The state has a low drug death rate at 7.5 per 100,000 females aged 15 to 44 (3rd).
- It has room for improvement in home health visits and prenatal care; both are ranked 36th.
- For children, Hawaii ranks 2nd in both health insurance coverage and adequate health insurance, but ranks 48th and 50th in homeless family households and water fluoridation, respectively.

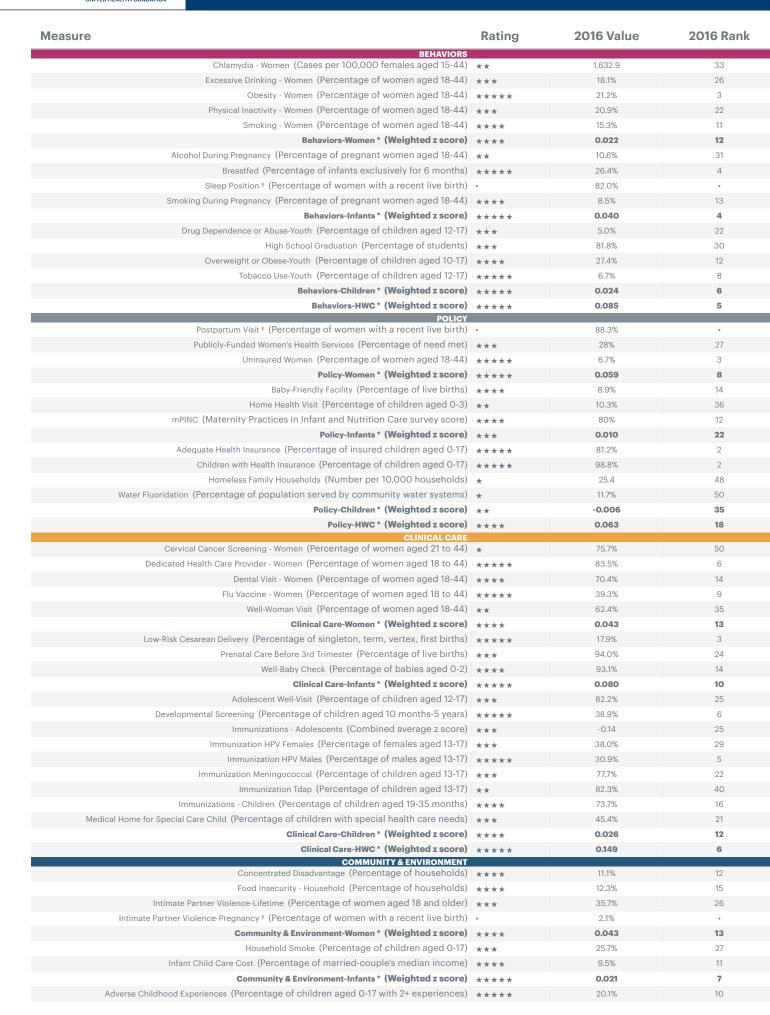
## WEBSITE: health.hawaii.gov

Page 1 of 7

#### **2016 HEALTH OF WOMEN AND CHILDREN REPORT**

Hawaii HEALTH RANKINGS UNITED HEALTH FOUNDATION

america's



## **2016 HEALTH OF WOMEN AND CHILDREN REPORT**



	Protective Home Environment (Ages 6-17) (Percentage of children aged 6-17)	***	24.2%	22
	Supportive Neighborhoods (Percentage of children aged 0-17)	****	78.8	20
	Community & Environment-Children * (Weighted z score)	****	0.054	8
	Community & Environment-HWC * (Weighted z score)	****	0.118	8
	OUTCOMES			
	Diabetes - Women (Percentage of women aged 18-44)		2.8%	20
	Drug Deaths - Women (Deaths per 100,000 females aged 15-44)		7.5	3
	Maternal Mortality (Deaths per 100,000 live births)	****	14.8	17
	Postpartum Depression † (Percentage of women with a recent live birth)	•	10.6%	•
	Unintended Pregnancy (Percentage of all pregnancies)	*	56%	43
	Outcomes-Women * (Weighted z score)	****	0.000	18
	Infant Mortality (Deaths in infants aged <1 year per 1,000 live births)	****	5.6	20
	Low Birthweight (Percentage of live births)	***	7.9%	22
	Neonatal Mortality (Deaths in infants aged 0-27 days per 1,000 live births)	***	4.0	24
	Preterm Birth (Percentage of live births before 37 weeks gestation)	**	10.0%	34
	Outcomes-Infants * (Weighted z score)	***	0.001	26
	Child Mortality (Deaths per 100,000 children aged 1-18)	****	17.5	8
	Missed School Days (Percentage of children aged 6-17 missing 11+ days)	***	6.4%	25
	Teen Births (Births per 1,000 females aged 15-19)	***	23.1	25
	Teen Suicide (Deaths per 100,000 adolescents aged 15-19)	****	8.3	17
	Outcomes-Children * (Weighted z score)	****	0.014	14
	Outcomes-HWC* (Weighted z score)	***	0.015	21
	ALL DETERMINANTS			
	All Determinants-Women * (Weighted z score)		0.167	8
	All Determinants-Infants * (Weighted z score)		0.150	4
	All Determinants-Children * (Weighted z score)		0.099	11
	All Determinants-HWC* (Weighted z score)	****	0.415	7
	OVERALL			10
	Overall-Women * (Weighted z score)		0.167	10
	Overall-Infants* (Weighted z score)		0.151	9
RATING RANK	Overall-Children* (Weighted z score)		0.113	13
**** 1-10	Overall-HWC* (Weighted z score)	****	0.431	7
**** 11 - 20				
★★★ 21 – 30 ★★ 31 – 40	* Value indicates z score. Negative scores are below US value; positive sc	ores are above	US value. For complete de	finitions of measures
** 31 - 40	including data sources and years, see "Data Sources and Measures".			

including data sources and years, see "Data Sources and Measures".

Hawaii

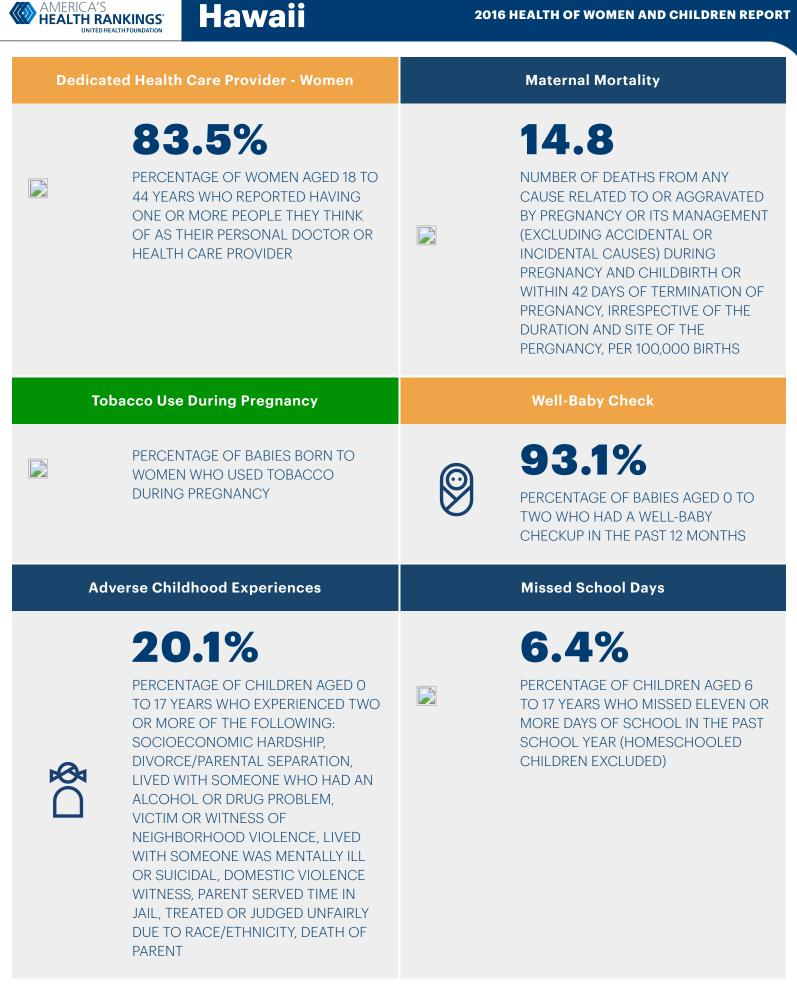
† Not Included in Ranking

**★** 41 - 50

## SUPPLEMENTAL MEASURES

Measure		Rating	2016 Value	2016 Rank
<b>RATING RANK</b> ***** 1-10	Tobacco Use During Pregnancy (Percentage of live births)	•	6	٠
*** 11 - 20 *** 21 - 30				
★ ★ 31 – 40 ★ 41 – 50				

† Not Included in Ranking





AMERICA'S



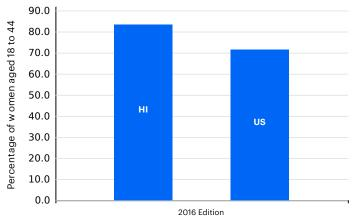
Page 3 of 7

Hawaii

#### **Dedicated Health Care Provider - Women**

TH RANKINGS NITED HEALTH FOUNDATION

america's



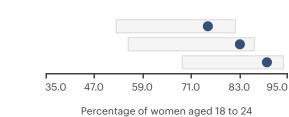
Percentage of women aged 18 to 44 years who reported having one or more people they think of as their personal doctor or health care provider

Range of Values for all States

HI Value

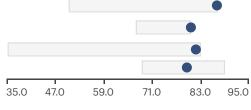
## AGE





#### **RACE/ETHNICITY**

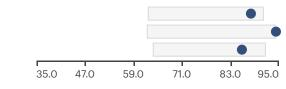
Asian Hawaiian/Pacific Islander Hispanic White



Percentage of women aged 18 to 44

#### URBANICITY

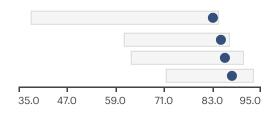
Rural Suburban Urban



Percentage of women aged 18 to 44

**EDUCATION** 

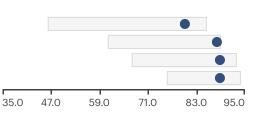
Less than High School High School Grad Some College College Grad



Percentage of women aged 18 to 44

### INCOME

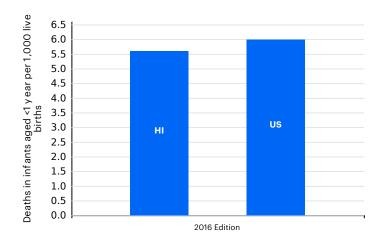




Percentage of women aged 18 to 44

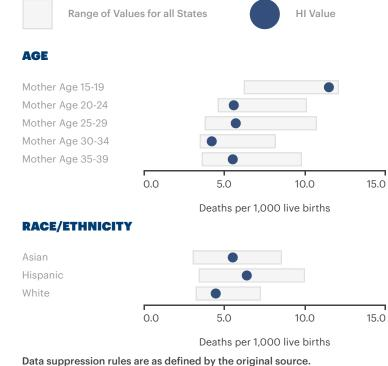
Data suppression rules are as defined by the original source. Race and ethnicity populations are as defined by the original source.

## **Infant Mortality**



Hawaii

Number of infant deaths (before age 1 year) per 1,000 live births

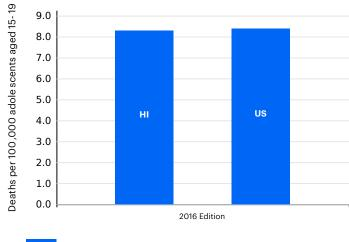


Race and ethnicity populations are as defined by the original source.





# **Teen Suicide**



Hawaii



Number of deaths by suicide per 100,000 adolescents aged 15 to 19 years

Metric Summary test data

Page 6 of 7



Page 7 of 7